

VNT5070E1000

Ventilation System

VNT5070E Capaci	ties and Performance		
Part Number:	VNT5070E1000		
Product Weight:	42 lbs (19 Kg)		
Input Voltage:	120 VAC; 60 Hz.		
Input Current:	.85 A		
Output Power to Terminals:	5 VDC, 1.0 A		
Operating Ranges: Temp: Humidity:	34–135 °F (1.1–57.2 °C) 0-99% RH		
CFM:	30–160		
Type of Heat Exchanger:	Cross-flow (Enthalpic)		
Exchange Surface:	85 sq. ft.		
Energy Core Dimens Width: Height: Length:	ions: 10 in. (254 mm) 10 in. (254 mm) 9 in. (229 mm)		
Filter Dimensions: Height: Width:	9 in. (229 mm) 9.75 in. (248 mm)		
Shipping Specs: Length: Height: Width: Weight:	23.5 in. (597 mm) 21.5 in. (546 mm) 16.25 in. (413 mm) 40.75 lbs (18.48 Kg)		
Defrost Type:	Evacuation		
Drain Tubing Diameter:	1/2 in. (12.7 mm)		
Flexible Duct (2):			

Flexible Duct (2):

5 in. oval for inlet and outlet. Flexible vinyl, compatible for flexible ducting with sheet metal screws and/or tape.

Cabinet:

20 gauge galvanized steel powder-coat painted.

Certification:

HVI, QPS, SGSUSTC, ARI 1060

Conforms to UL Std. 1812.

Install the unit according to National Electric Codes.

For more information call 1-800-468-1502 or visit our website at customer.honeywell.com.



Dimensions and Clearances

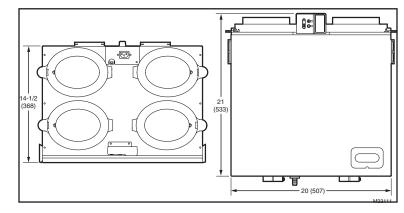


Fig. 1. Dimensions in in. (mm) and clearances.


he Honeywell Ventilation System provides improved indoor air quality hrough its high performance and efficiency.

eatures

- 2 operating modes (Intermittent and Continuous Ventilation)
- Variable speed
- Compact installation
- Sloped drain pan
- Backward inclined motor blades
- Permanent lubrication of PSC motors
- Door opens downward
- No obstruction around the drain pan
- Simple electronic control
 - Easy access to the control connection box
 - Detachable 5 inch (dia.) collar system
- Proportional defrost
- Speed control balancing system
- Simplified mounting system
- Washable ERV core
- 10-year limited warranty on ventilation motors •
- 5-year warranty







SPECIFICATION DATA

Removable Duct Collars

Spend less time on the ladder by easily connecting the ductwork to the collars away from the unit before it's hung, and then sliding the collars back into place once ducted.

Intuitive Balancing

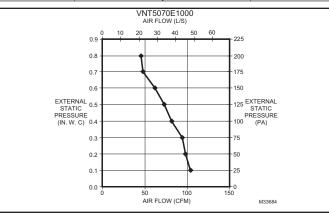
Two variable-speed motors — one for each air stream — work with the integrated speed control so installers can adjust the speed of each motor up and down to easily balance the system. This eliminates the need for adjusting dampers.

Wall Mount Bracket

Just like tightening or loosening straps on a backpack, these straps make it easy to raise, lower and level the unit into place

Ventilation Performance VNT5150E

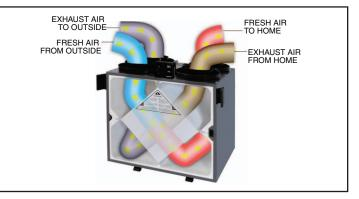
External Sta	tic Pressure	Net Supply Air Flow		
Pa	in w.c.	L/s	CFM	
25	0.1	49	105	
50	0.2	46	97	
75	0.3	44	92	
100	0.4	37	80	
125	0.5	34	73	
150	0.6	29	62	
175	0.7	23	48	
200	0.8	22	46	



Energy Performance VNT5150E

Push Through—Operation System

Outside air is pushed through the heat exchanger, which acts as a noise reducer. This process is very silent and provides you with better home comfort.



Proportional Defrost—Operation System

The defrost energy is controlled by the outdoor air temperature. The motor speed essentially increases as outdoor temperature drops to provide increased defrost capability.

2 in 1 Ventilation Hood Accessory





WARNING: Installation must be performed by a qualified service technician and must comply with local codes. Remove power to the device before installing or servicing the device. Failure to connect the device according to these instructions may result in damage to the device or the controls.

	Supply Temperature		Net Supply Air Flow		Average Power	Sensible Recovery	Apparent Sensible
	°C	°F	L/s	CFM	Watts	Efficiency (%)	Effectiveness (%)
β	0	32	20	41	30	65	74
Heating	0	32	30	64	36	64	71
"	-15	5	16	35	27	54	80
Cooling	35	95	19	41	75	Total Recovery Efficiency = 43%	

Automation and Control Solutions

Honeywell International Inc. 1985 Douglas Drive North Golden Valley, MN 55422

http://customer.honeywell.com



® U.S. Registered Trademark.
© 2013 Honeywell International Inc.
68-3099—01 M.S. 10-13
Printed in U.S.A.